

ADMISSION HELP GUIDE

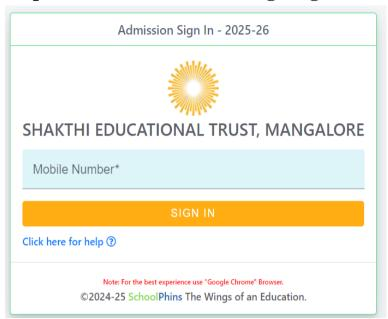
https://shakthi.schoolphins.com/admission/

Login Page:



Select the admission type as School, Pre-school, or PUC

Step 1: Mobile number through login



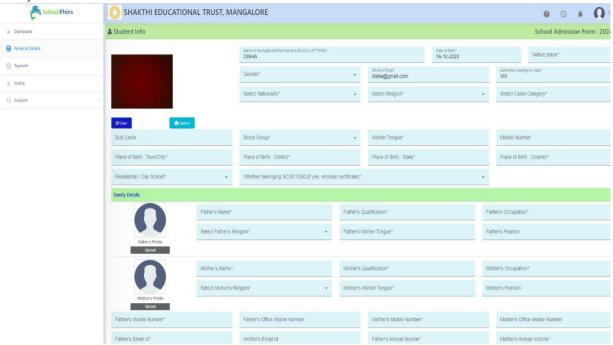
• Enter a valid mobile number to log in to the admission page.

Step 2: Admission form

Steps for the following Admission type

- a. Preschool
- b. School
- c. PUC

a) Preschool Admission Form



Note:

- In Preschool admission form fill details of Student, Parents and Guardians
- Field mention with * are mandatory other are optional
- Click NEXT
- Document size should be max 200KB, if document size exceeds more than 200KB compress the file size to 200KB

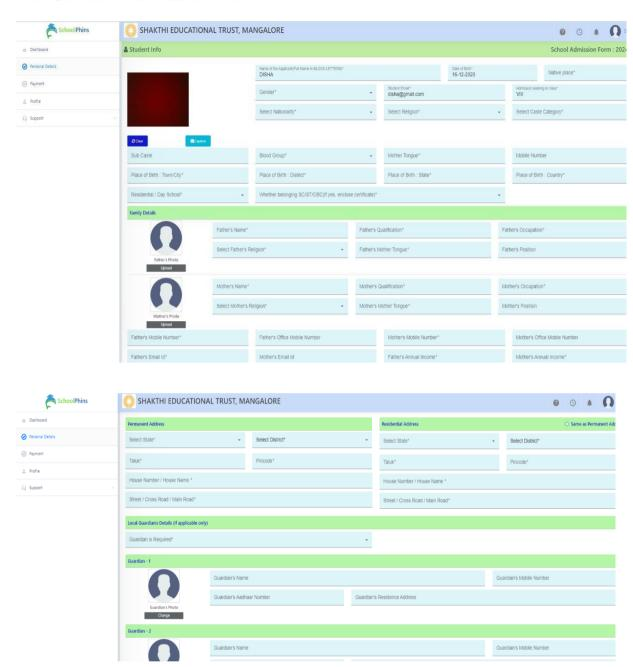
Tool to compress: https://compressjpeg.com/

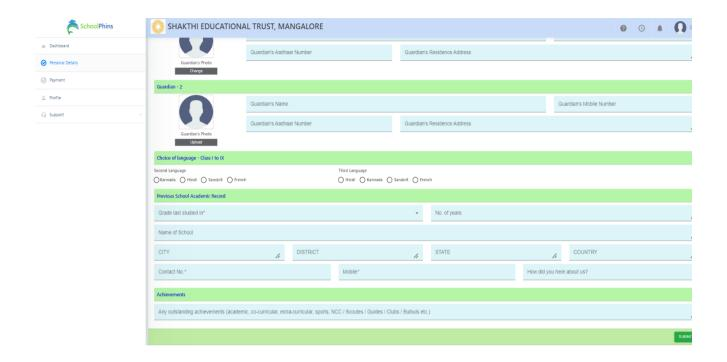
Online Payment screen will be displayed after completing all the previous steps and procedures.



Click Pay Now to continue to next page

b. School Admission Form





Note:

- In School admission form fill details of Student, Parents and Guardians
- Field mention with * are mandatory other are optional
- Click NEXT

Note:

 Document size should be max 400KB, if document size exceeds more than 400KB compress the file size to 400KB

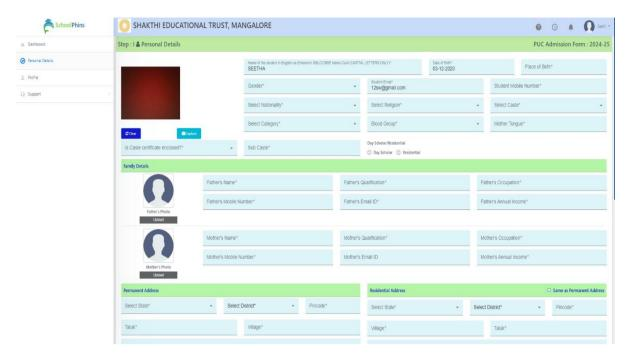
Tool to compress: https://compressjpeg.com/

Online Payment screen will be displayed after completing all the previoussteps and procedures.



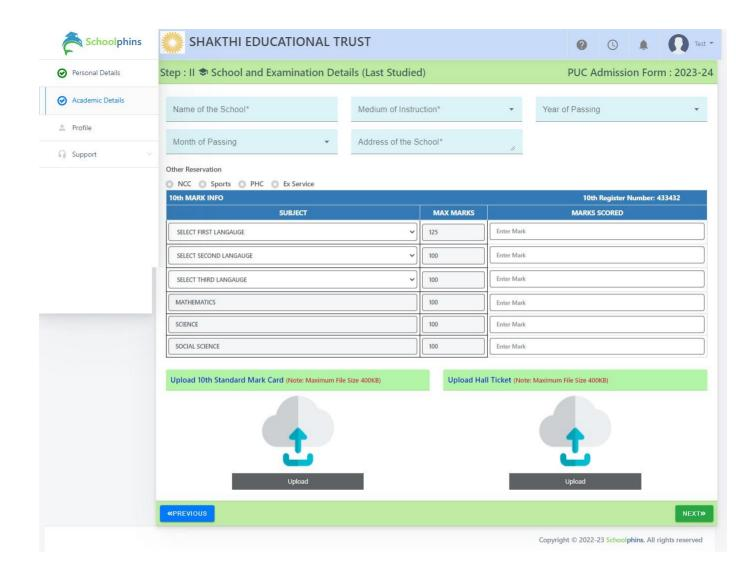
• Click Pay Now to continue to next page

c. PUC Admission Form

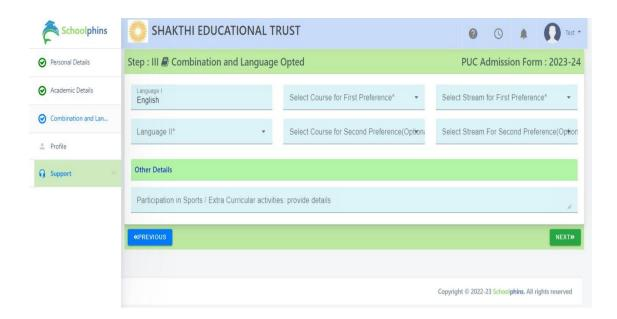


Note:

- In PUC admission form fill details of Student, Parents and Guardians
- Field mention with * are mandatory other are optional
- Click NEXT
- Document size should be max 400KB, if document size exceeds morethan 400KB compress the file size to 400KB
- Tool to compress: https://compressjpeg.com/



- Enter Academic details that is the MARKS obtained in board and SUBJECT information in required fields. Upload the Marks card in the space provided.
- Field mention with * are mandatory other are optional.



- Click NEXT
- Here choose the Language II (i.e. Kannada, Hindi or French) and Course for I PUC (Science, Commerce or Arts). Also provide the other details.
- Click NEXT

Online Payment screen will be displayed after completing all the previous steps and procedures.



Click Pay Now to continue to next page

Step 4: Final step for submission of document



Note:

- After the payment of application fee, you can check the application form as well as application status.
- To view Application form in pdf format, click on button called "view /print application"
- To edit / correct any mistakes in form click on option list called "Personal details"